Deck Plans • CARNIVAL TRIUMPH®

### ACCOMMODATIONS SYMBOL LEGEND

- ▲ Twin Bed and Single Sofa Bed
- ★ 2 Twin Beds (convert to King) and Single Sofa Bed
- 2 Twin Beds (convert to King) and 1 Upper Pullman
- 2 Twin Beds (convert to King) and 2 Upper Pullmans
- † 2 Twin Beds (convert to King) and Double Sofa Bed Stateroom with 2 Porthole Windows
- Connecting staterooms (ideal for families and groups of friends)
- ★ Twin beds do not convert to a King Bed.
- 2 Twin Beds (convert to King), Single Sofa Bed and 1 Upper Pullman U Unisex Wheelchair Accessible Restroom

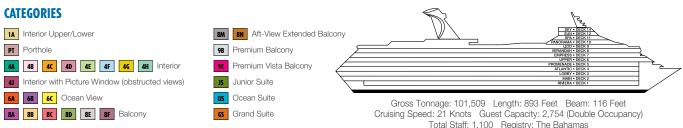


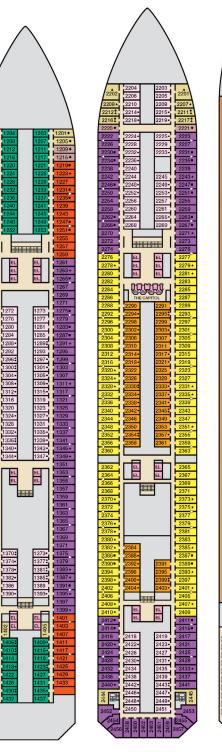
Beds do not convert to King when both Upper Pullmans in use. 68 Staterooms with obstructed views: 2428, 2429.

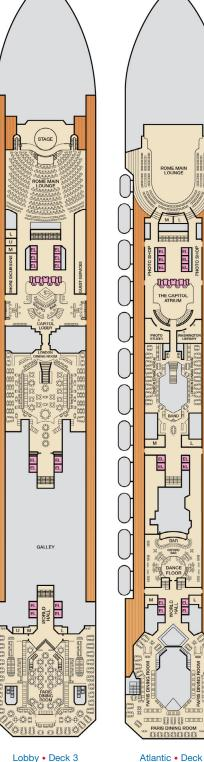
All accommodations are non-smoking.

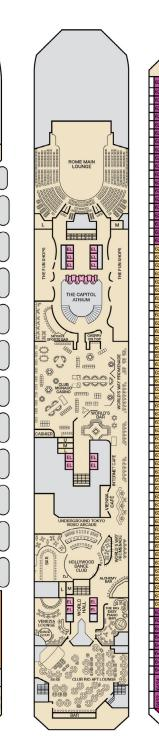
Accessible staterooms are available for quests with disabilities. Please contact Guest Access Services at 1-800-438-6744 ext. 70025 for details, or visit http://www.carnival.com/about-carnival/special-needs.aspx


# **CATEGORIES**

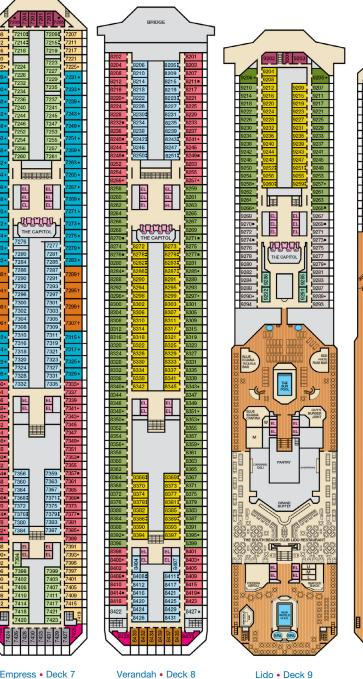












Riviera • Deck 1

Upper • Deck 6

Empress • Deck 7

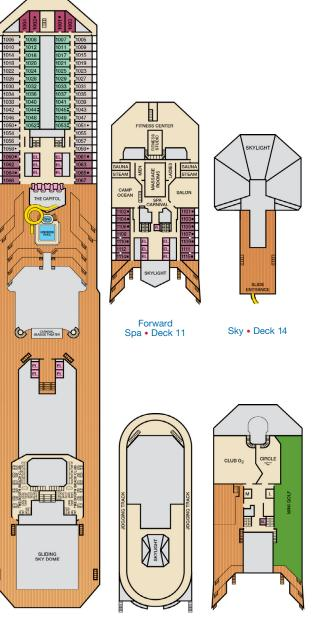
7416

Lido • Deck 9

Total Staff: 1,100 Registry: The Bahamas

Deck

Plans



Panorama • Deck 10

Aft Spa • Deck 11

Sun • Deck 12

CARNIVAL TRIUMPH

# **CARNIVAL TRIUMPH**®

#### **ACCOMMODATIONS SYMBOL LEGEND**

- ▲ Twin Bed and Single Sofa Bed
- $\star$  2 Twin Beds (convert to King) and Single Sofa Bed
- 2 Twin Beds (convert to King) and 1 Upper Pullman
- 2 Twin Beds (convert to King) and 2 Upper Pullmans ■ 2 Twin Beds (convert to King), Single Sofa Bed and 1 Upper Pullman
- t 2 Twin Beds (convert to King) and Double Sofa Bed
- ♦ Stateroom with 2 Porthole Windows
- Connecting staterooms (ideal for families and groups of friends)
- ★ Twin beds do not convert to a King Bed.
- U Unisex Wheelchair Accessible Restroom
- All accommodations are non-smoking.

ROME MAIN LOUNGE

ML

<u>innu</u>

THE CAPITOL ATRIUM

BAND

BAR

OXFORD

DANCE

<u>"</u>ji

M EL EL

м

EL EL EL EL

PHOTO

EL EL

EL EL

- --- Accessible Routes including Ramps
- Restrooms, Elevators, Lifts and other Accessible Areas
- Fully Accessible Staterooms (FAC)
- Fully Accessible Staterooms Single Side Approach (FAC-SSA) Ambulatory Accessible Staterooms (AAC)

## **DECK PLANS**

Please contact Guest Access Services for specific ship accessibility eatures. You may also visit http://www.carnival.com/about-carnival/special-needs.aspx

BBIDGE

8201

249=

261

8255

EL EL

EL EL

8369**:** 8367 8373 8371

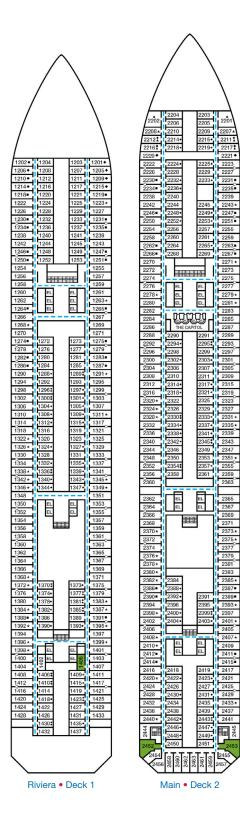
8377 8375 8381 8379

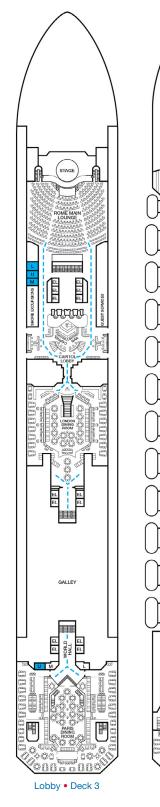
389**:** 8387 3393 8391

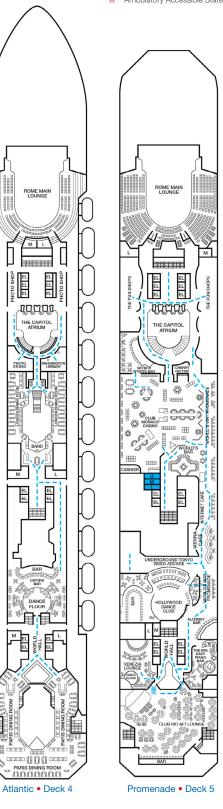
III

10000



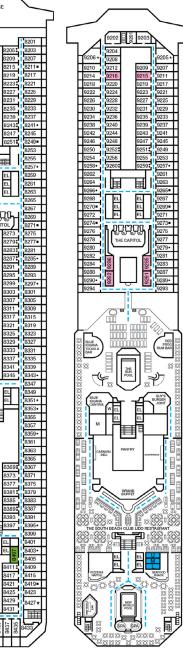




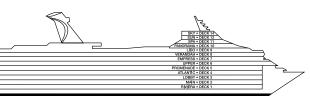




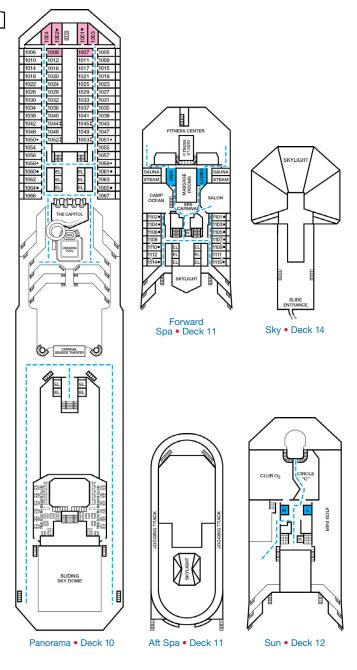




Verandah • Deck 8



Gross Tonnage: 101,509 Length: 893 Feet Beam: 116 Feet Cruising Speed: 21 Knots Guest Capacity: 2,754 (Double Occupancy) Total Staff: 1,100 Registry: The Bahamas



CARNIVAL TRIUMPH

Lido • Deck 9