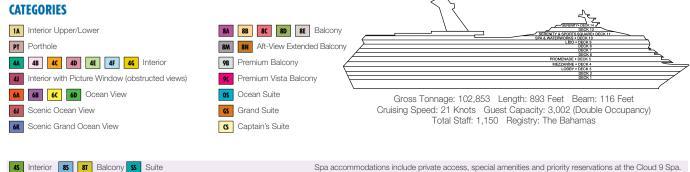
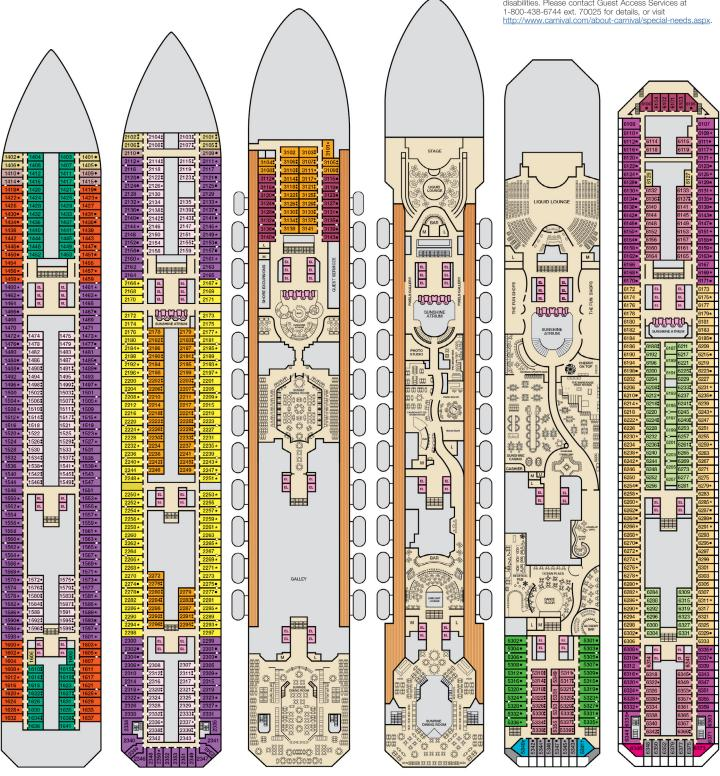
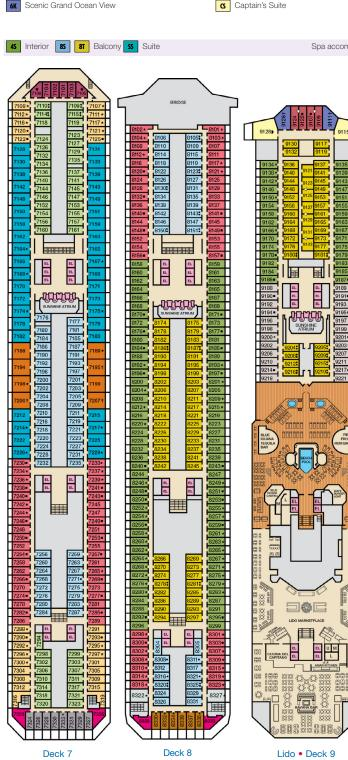
ACCOMMODATIONS SYMBOL LEGEND

- ▲ Twin Bed and Single Sofa Bed
- ★ 2 Twin Beds (convert to King) and Single Sofa Bed
- · 2 Twin Beds (convert to King) and 1 Upper Pullman
- 2 Twin Beds (convert to King), Single Sofa Bed and 1 Upper Pullman
- 2 Twin Beds (convert to King) and 2 Upper Pullmans
- U Unisex Wheelchair Accessible Restroom † 2 Twin Beds (convert to King) and Double Sofa Bed
- 2 Twin Beds (convert to King), Double Sofa Bed and 4A 4B 4C 4D 4E 4F 4G Interior Staterooms: Beds do not convert to King when both Upper Pullmans in use. ◆ Stateroom with 2 Porthole Windows
- Connecting staterooms (ideal for families and groups of friends) 6B Staterooms with obstructed views: 2318, 2319.
- * Twin Beds do not convert to a King Bed. All accommodations are non-smoking.

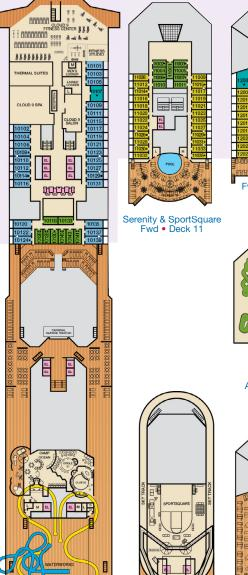
Accessible staterooms are available for guests with disabilities. Please contact Guest Access Services at 1-800-438-6744 ext. 70025 for details, or visit





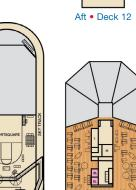








CLOUD SPA. and ACCOMMODATIONS



Mezzanine • Deck 4

Promenade • Deck 5

Deck 6

Spa & Waterworks • Deck 10 Serenity & SportSquare Serenity • Deck 14

