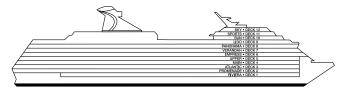
- 2 Twin Beds (convert to King) and 1 Upper Pullman
- 2 Twin Beds (convert to King) and 2 Upper Pullmans
- 2 Twin Beds (convert to King), Single Sofa Bed and 1 Upper Pullman
- † 2 Twin Beds (convert to King) and Double Sofa Bed
- Connecting staterooms (ideal for families and groups of friends)
- U Unisex Wheelchair Accessible Restroom All accommodations are non-smoking.
- --- Accessible Routes including Ramps Restrooms, Elevators, Lifts and other Accessible Areas
 - Fully Accessible Staterooms (FAC)
 - Fully Accessible Staterooms Single Side Approach (FAC-SSA)
 - Ambulatory Accessible Staterooms (AAC)

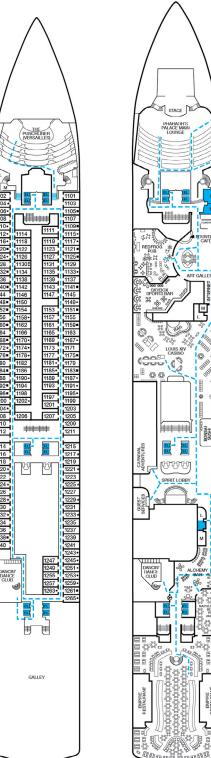
DECK PLANS

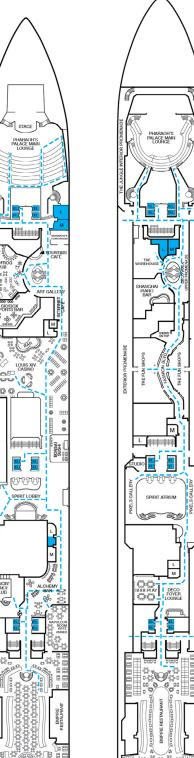
Please contact Guest Access Services for specific ship accessibility eatures. You may also visit

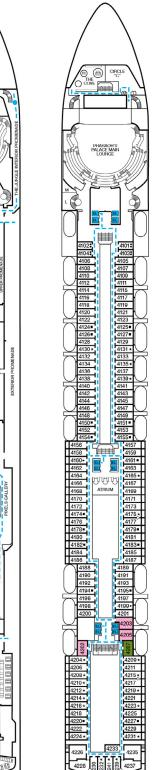


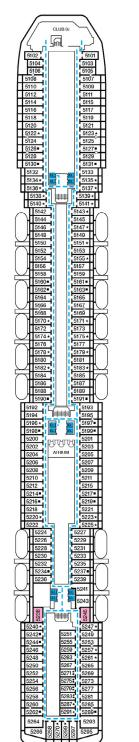


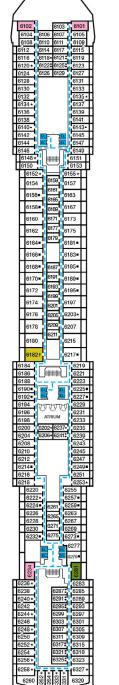
Gross Tonnage: 88,500 Length: 963 feet Beam: 106 feet Cruising Speed: 22 Knots Guest Capacity: 2,124 (Double Occupancy) Total Staff: 930 Registry: Malta

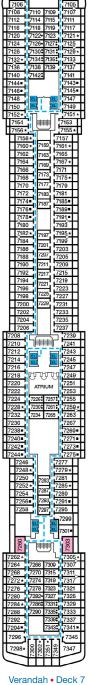


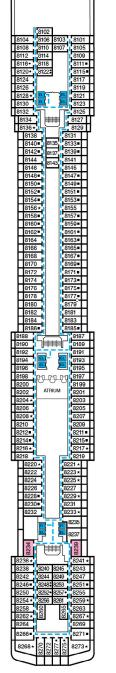


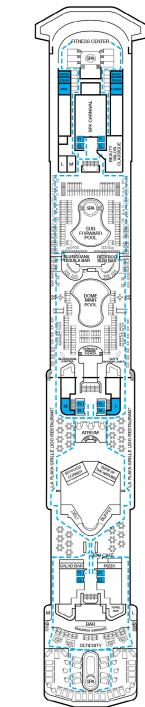


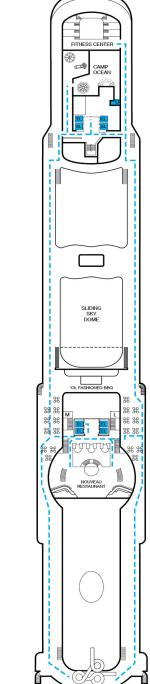










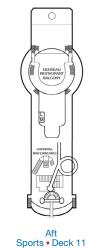


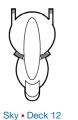


DECK

PLAN

ACCOMMODATIONS





CARNIVAL SPIRIT

Riviera • Deck 1

Promenade • Deck 2

Atlantic • Deck 3

Main • Deck 4

Upper • Deck 5

Empress • Deck 6

Panorama • Deck 8

Lido • Deck 9

Sun • Deck 10