CARNIVAL SENSATION

ACCOMMODATIONS SYMBOL LEGEND

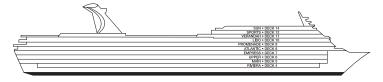
- ★ 2 Twin Beds (convert to King) and Single Sofa Bed
- 2 Twin Beds (convert to King) and 1 Upper Pullman 2 Twin Beds (convert to King), 1 Lower Pullman, and 1 Upper Pullman
- : 2 Twin Beds (convert to King) and 2 Upper Pullmans
- † 2 Twin Beds (convert to King) and Double Sofa Bed
- ◆ Stateroom with 2 Porthole Windows

- Connecting staterooms (ideal for families and groups of friends)
- * Twin beds do not convert to a King Bed U Unisex Wheelchair Accessible Restroom
- All accommodations are non-smoking.

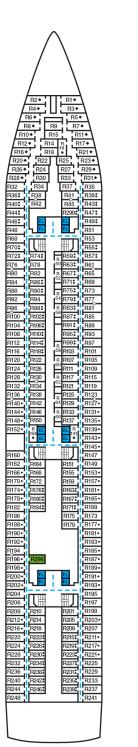
- --- Accessible Routes including Ramps
- Restrooms, Elevators, Lifts and other Accessible Areas
- Fully Accessible Staterooms (FAC)
- Fully Accessible Staterooms Single Side Approach (FAC-SSA)
- Ambulatory Accessible Staterooms (AAC)

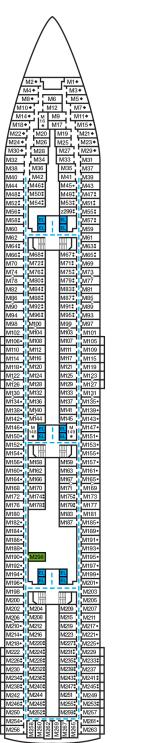
DECK PLANS

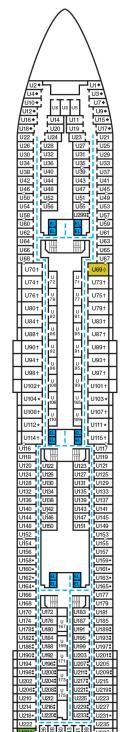
Please contact Guest Access Services for specific ship accessibility features. You may also visit http://www.carnival.com/about-carnival/special-needs.aspx

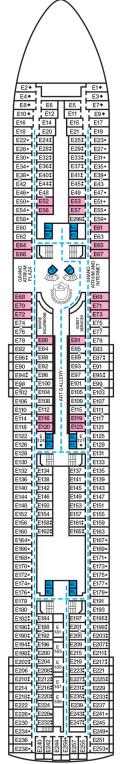


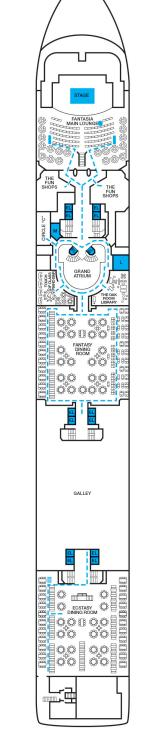
Gross Tonnage: 70,367 Length: 855 Feet Beam: 103 Feet Cruising Speed: 21 Knots Guest Capacity: 2,056 (Double Occupancy) Total Staff: 920 Registry: The Bahamas

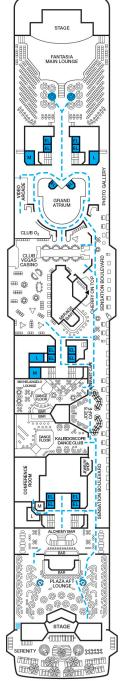


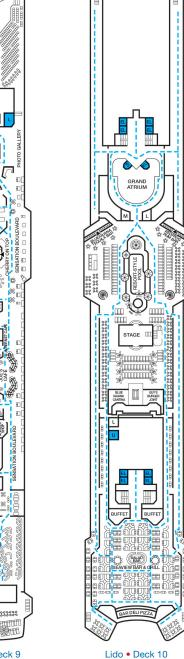


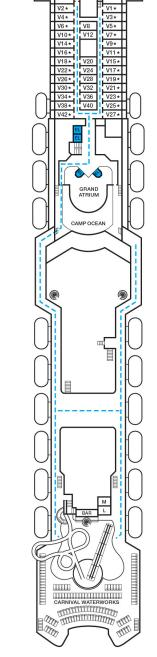




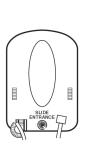


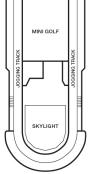












Riviera • Deck 4



Upper • Deck 6

Empress • Deck 7

Atlantic • Deck 8

Promenade • Deck 9

Verandah • Deck 11

Aft Sports • Deck 12

Sun • Deck 14